Do Now

What activities do you think of when you think of the first days of school?

Please share your ideas, along with your name, school and grade level, into the chat box while you are waiting.

We will start in just a few minutes...

Welcome!



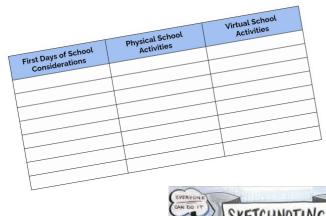
Remembering and Adapting

Creating Predictable
Structures and
Routines for Your
(Virtual) Classroom
08.20.20





Determine your Notetaking Approach








Physical	Virtual


Physical School	Virtual School













Breake



"Start where you are. Use what you have. Do what you can." - Arthur Ashe

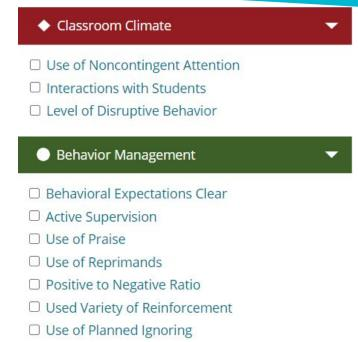




Outcomes for today

- Revisit and refine the practices you are going to take into your first weeks of (virtual) school to build your classroom culture
- Consider how to translate your effective classroom management practices to the virtual environment





Support and Training in Effective Classroom Management

Getting to Know You

- Classroom Climate
- ☐ Use of Noncontingent Attention
- Interactions with Students
- Level of Disruptive Behavior



Please share some of your ideas about how you are planning to do the following during the first weeks of school...

- Introducing yourself
- Getting to know the students
- Helping students get to know each other

Getting to Know You











Getting to Know You



Considerations

- How will I introduce myself to my students?
- What activities will students participate in to share about themselves?
- How will students learn about each other?
- Call students by name as often as possible. Use names in feedback.
- Plans to address Covid and social change issues?
- Don't forget the fun. :-)

Continuing to Know You

- Classroom Climate
- ☐ Use of Noncontingent Attention
- Interactions with Students
- ☐ Level of Disruptive Behavior



Please share some ideas or strategies that you have for...

- Connecting more deeply with individual students
- Seeking feedback from students
- Having students collaborate with other students

Continuing to Know You

Student Interaction Touchpoints 💬

	Did I greet the student by name when they entered the virtual classroom?	How many times did I use their name (not as a correction) during the session?	Did I ask them a critical thinking question related to the content?	Did I ask them a personal question?	Did I pay them a compliment?	How many times did I provide them with praise for learning performance?
Student 1						
Student 2						
Student 3						



DO NOW Activity while in waiting room. Then greet each student as they enter.

В	ı	N	G	0
Anna	Linda	Frank	Pat	Ben
Mary	John	Joe	Mike	Susan
Dave	Ruth	FREE	Liberty	Makenna
Beth	Bella	Nyah	Lucy	Lisa
James	Billy	Ralph	Avery	Rob





Continuing to Know You



Considerations

- How do I ensure that I am connecting with each individual student by name, in praise and feedback, and with critical thinking questions?
- How am I seeking personal feedback from each student about how they are doing?
- What opportunities do students have to collaborate with each other?
- Can last year's teacher help me to learn more about my students?

Physical Layout

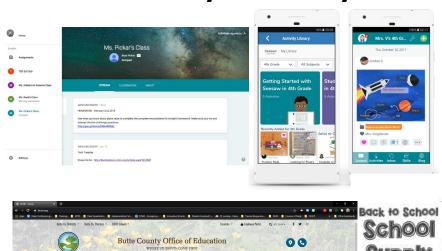
- ▲ Classroom Structure
- X Physical Layout
- ☐ Classroom Rules
- ☐ Classroom Routines
- Smooth Transitions



Share your ideas about how you want to address

- Layout of your virtual classroom and resources
- Develop a home learning plan with students/parents

Physical Layout









Physical Layout



Considerations

- Where do I find...?
- How can you make your virtual space workspace predictable for students and parents?
- Guidance for student work environments at home?
- How will you arrange your workspace as a teacher?
- How will parents and students learn about this?
- Is there some consistency across the grade-level team or school site?

Smooth Transitions







What verbal and/or visual cue(s) will you use so that your students will recognize immediately as your attention signal?

How about transitions between activities?

Smooth Transitions





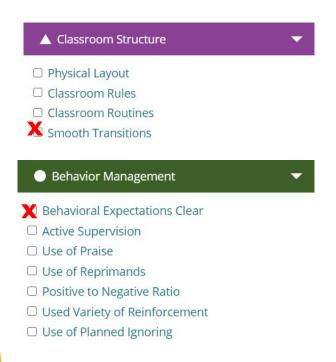








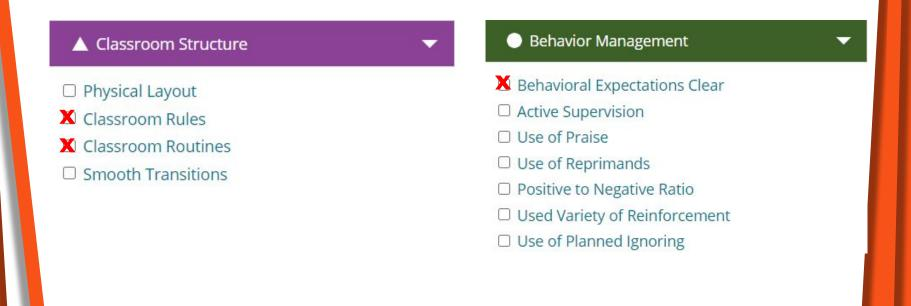
Smooth Transitions



Considerations

 Identify a verbal and visual cue to use that your students will recognize immediately as your attention signal

Behavioral Expectations, Classroom Routines & Norms





Share some of the classroom routines that you will start the year with.

How will you set up and teach norms and develop classroom routines for your virtual classroom?

How do you plan on sharing these routines/schedules with students and parents?



GETTING READY for Your Class Meeting

- Make sure you have completed any work you were supposed to have done for this class.
- Work with your family to find a quiet space where you disturb others in your house and where you won't be distracted.
- Prepare your learning space. Make sure you have a clear workspace to write and all the supplies you need (paper, pencil, crayons, etc.)
- If there are personal items you don't want others to see, move the camera so they are not visible.
- Know the start time of class so you are ready before it starts.
- \diamondsuit Check the lighting to be sure that your classmates can see you.
- Check that your first and last name show up on the screen.

Using the structure of 3 SEL Signature Practices



- 1. Welcoming Routines
- 2. Engaging Pedagogy
- 3. Optimistic Closure (Reflection and Looking Ahead)

DURING Your Class Meeting

- Listen carefully to others.
- ♦ Ask questions if you don't understand.
- Use the reaction buttons to let your classmates know when you agree or disagree with them.
- ♦ Give your classmates a thumbs-up or clap to encourage them.
- ♦ The hand-raising button lets us all know you have something to say or that you have a question.
- Mute your microphone when you are not talking. Turn off notifications from email or social media so you are not distracted.
- If you have a smartphone, turn it over and mute the sound so you are not distracted.





Student Tips For Google Meet

How to Have a Successful Video Call



Use the

code your

teacher

provides to

check in. Be

on time.

Use the chat

feature to

"raise your

hand", make

a comment,

or ask a

question.



with all of

Remember

everyone

can see what

you type in

the chat box

and the Meet

will be

recorded.



mic when

you enter

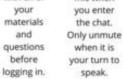
the chat.

when it is





engaged, Use physical responses like nodding or give a thumbs up.





mic.





Wait for your teacher to call on you before you unmute your

speak.





- · Check in with your teacher when you join the meeting ("Hi, _____.)
- Be on time and only join at the appropriate time
- Stay engaged (nod or thumbs up) if others are talking
- · One person talks at a time
- Mute your mic if you're not speaking
- Raise your hand or use the chat to share ?s or ideas
- Wait for your teacher to call on you
- Teacher leaves the conversation last. end video chat before the teacher







www.chruit/eastbactiong.com

7 Strategies Designed to Engage Students in Synchronous Online Discussions

@Catlin_Tucker
CatlinTucker.com

- Provide students with an agenda and a list of discussion questions
- Communicate your expectations for participation and behavior online
- Invite students to generate their own discussion questions
- Start every virtual conferencing session with an icebreaker
- Use the chat window strategically
- Host shorter sessions with fewer students
- Ask students to assess their participation online



S
⊑
므
四
⋍
⋝
2
⋝
\dot{c}
$\ddot{\circ}$
_

Here	When students first arrive, I have them type "here" into the chat box, so I can easily scroll back through their names to take attendance.
Hall Pass	If a student needs to step away from their screen, to use the bathroom or take care of a family matter, I ask them to type "hall pass" into the chat box, so I know not to call on them or to catch them up when they return.
l'm back	When a student returns, either from the bathroom or from completing and assignment on a new tab or window, I ask they type "I'm back" or "I'm done" into the chat box, so I know they are all back in the Meet, can see my screen, and are ready to move on.
Clap clap	If a student shares during class, I ask the rest of their classmates to give them virtual applause in the chat box, either by typing "clap clap" or inserting celebratory emojis.
Bye!	Finally, I alway ask my students to say "goodbye" before they leave a virtual class by either typing in the chat box or unmuting their microphones.

Your Turn

10 minutes

- Mute your microphones to eliminate background noise.
- Work on this subject-verb agreement activity.
- If you have questions, send them to me via the chat.
- Circle any question you want to review with the group.
- Be ready to share your answers!

Unit 7: Subject-Verb Agreement

Lesson 44

Subject-Verb Agreement

Every verb must agree with its subject in person and in number. Most earls have a different form only in the present tense; when the subject is third-person singular, so -a or -as is added to the base vech. The linking with be is an exception. It changes from in both the present and past tenses.

SINGULAR PLURAL PLURAL They take. They take. They take. They are friendly. They are friendly. It was rion. They were rion.

The sumiliary verbs be, here, and do change form in web phrases to show agreement with third-person subjects.

He is running home She has arrived. Dose she have a rido?

They are running home. They have arrived. Do they have a ride?

|- Exercise | Draw one line under the simple subject and two lines under the correct werk form

Agriculture iremains, remain) vital to the interest of every person.

- 1. The United States still (produces, produce) a majority of the world's fixed supply.
- Z. Modern farms (bus, bave) become more efficient than even
- 3. A new science called agribusiness (has, have) been responsible for much of the improvement
- 4. Furmers (takes, take) a keen interest in market conditions and efficiency techniques.
- 5. One day's work for a farmer today (reguals, equal) about a week's effort for our grandparents.
- 6. Scientifically balanced fertilizers (keeps, keep) the mitrients in the soil high.
- 7. Better seeds (yields, yield) larger crops.
- 8. The seeds (is, are) developed to withstand extremes in climate and disease.
- 8. The only product of many large companies (is, are) hybrid seeds.
- 18. Newly developed weed killers (increases, increase) crop yield.
- ter treath occarded associations fractament track h
- 11. Efficient post control (has, have) reduced crop loss.
- 12. Almost every year the yield per acre (rises, rise).

AT THE END of Your Class Meeting

- Review the goals you set for today. Did you achieve them?
- Make sure you know what you need to do before the next meeting.
- Make sure you know how to access all the assignments and resources you need to complete your work.
- ♦ Ask any clarifying questions before you sign off.
- ♦ Be sure you know what time your class meets next.
- Say goodbye to your classmates and teachers!

◡	2
⊏	
Г	
$\boldsymbol{\sim}$	2
_	ξ
⋝	1
Z	2
⋝	
⊱	
	Š
\subset	2

Heading Requirements	Example	Nonexample
First and last name	Melissa Smith	Melissa S.
Date	4-18-21 or April 18, 2021	April
Subject/Period	US History/3	history
Assignment	p. 87, #1–5	questions

File-Saving Requirements	Example	Nonexample
Last name	Smith	Melissa
Subject/Period	US History 3	history
Assignment	p. 87	questions
Extension	.doc	Left blank

Choose a Breakout Room







I want to hear Ms.
Safran explain more
about the History and
ask questions



Assignment Help

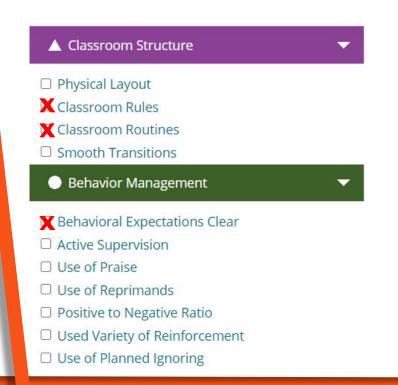
I want to hear Mr. Bailey explain the instructions again and ask questions about the assignment



Get Started

I am ready to get started. I will start my assignment and can always switch rooms if I have a question

Behavioral Expectations, Classroom Routines & Norms



Considerations

- Unstated norms in the classroom will evolve for better or for worse
- What routines will you develop with students before, during and at the end of your synchronous class meetings?
- How do we communicate these norms and expectations to students and parents?

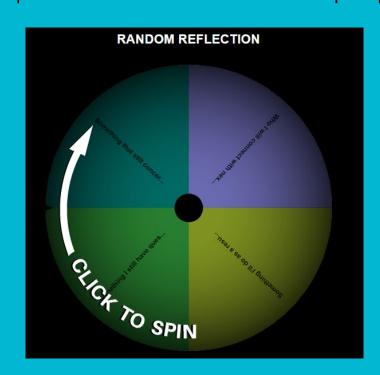
Suit Yourself

Choose at least one question to reflect on.

- Something I'll do as a result of this meeting is..
- Something I still have questions about...

- Something that still concerns me...
- Who I will connect with next around these ideas...

Currently tired of making decisions? Spin the wheel for a random reflection prompt.



OR

Thanks for being here! Reach out if we can help....

Michelle Sanchez msanchez@bcoe.org



Ryan Van Roekel rvanroekel@bcoe.org

